# A Step-by-Step Checklist for Opening a Spa



Opening a spa can be a fulfilling and lucrative



business venture. It's a chance to turn your love for health, beauty, and wellness into an entrepreneurial journey and, more importantly, to make a positive impact on the lives of others.

The process takes time, research, and strategic execution. If you're unsure where to begin, here's a checklist to guide you through the foundational steps for launching a spa.



Defining your niche is essential to your success. It involves identifying a specific market segment that matches your passions, expertise, and the unique services you can offer. From medical aesthetics to holistic wellness, a well-defined niche shapes your approach and customizes your offerings.

Perform a self-assessment to identify your passion and areas of expertise

Research what spa services are lacking in your area

Gather local feedback from friends, colleagues, and community members



# **DO YOUR RESEARCH**

Once you've identified your niche, market research is essential to understanding your intended audience, evaluating competitors, and identifying potential gaps in the market. During this process, you should:

Research your target demographic, evaluate competitors, and identify market gaps

Use community feedback, business reviews, and online research to collect insights on consumer

needs, preferences, and market demand



Determine the right pricing structure for your spa. As you set your prices, make sure to keep the following factors in mind:

Use your target market, the value you provide, industry standards, and business goals to set the best pricing

Consider market rates, operating costs, and your level of expertise

## FIND THE PERFECT LOCATION

The location of your spa can greatly impact its success. You want to make sure that it can accommodate your clients and is in an ideal area. Look for a space that:

Is easily accessible to your target demographic

Offers ample parking or public transportation options

Offer various pricing tiers and intro offers to attract and retain clients



Creating a **good business plan** is the foundation of your spa and will help you make informed decisions and secure funding if needed. Your plan should have:

An executive summary outlining your

### Has good visibility and foot traffic



business goals, target market, and competitive advantage

A company description and market analysis

An overview of your organization and management structure

A detailed description of your services

- A summary of your marketing and sales strategy to attract and retain clients
- An outline of financial forecasts and funding plans



Choosing a name for your spa and **creating your brand** help you stand out from the competition. You should:

Choose a name that sets your business apart

and reflects its personality

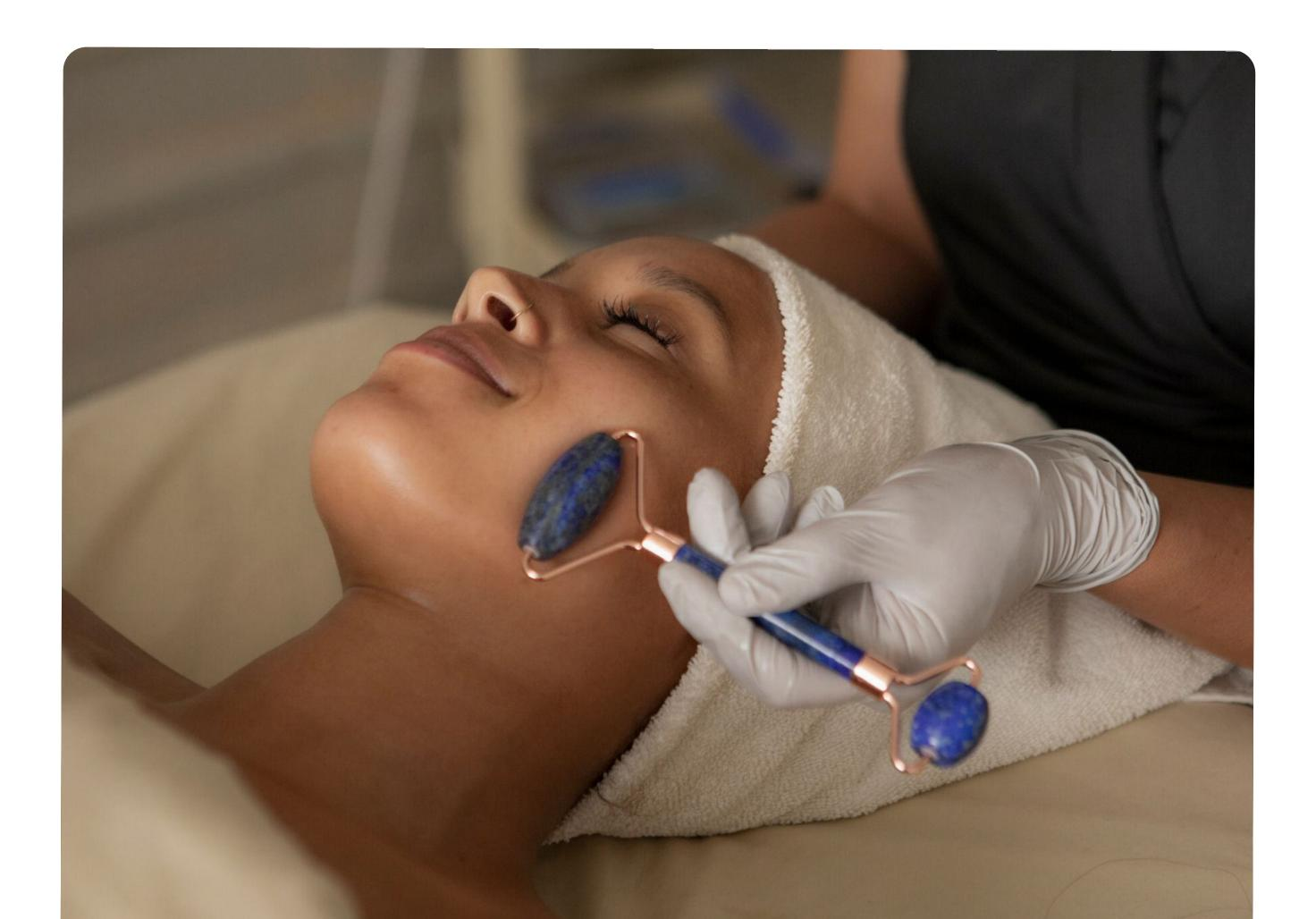
Create a visual brand identity, including a logo, color palette, typography, and photography

2



Like any business, you'll need the appropriate licenses and permits to legally operate your spa. These may vary depending on your business type, location, and local regulations. You may require the following:

A business and cosmetology license



A zoning and building permit for the commercial space

- General liability, commercial property, and worker's compensation insurance
- Equipment breakdown coverage
- Health and safety permits



Financing a new small business can be challenging. Take the time to:

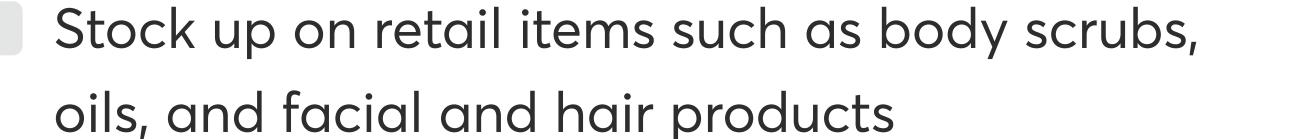


Behind every great spa facility is a comforting and well-thought-out space. As you develop your spa, you should:

Create a functional, inviting, and serene atmosphere that reflects your brand

Purchase equipment, including massage tables, facial chairs, and spa carts

- Explore financing options such as grants, small business loans, crowdfunding, or private investments
- Present your business plan and financial projections to lenders or investors



**BUILD A STRONG TEAM** 



A strong and talented team is important when building a successful business. When you start the hiring process:

Define each role, its requirements, and qualifications

3

Create detailed job descriptions

Hire qualified individuals who share your

### business values and have the right expertise

## Establish a clear onboarding plan

Properly train your new hires

#### FIND THE RIGHT SPA **MANAGEMENT SOFTWARE**

Having the **right software** can make all the difference when running a business. From saving time on repetitive tasks to improving the booking process for your clients, it can support you in every aspect of your business. As you search for software, look for a platform that:

## **CREATE A MARKETING PLAN**

Effective marketing is essential for attracting new clients and retaining existing ones. Develop a comprehensive marketing plan:

Use a mix of online and offline strategies

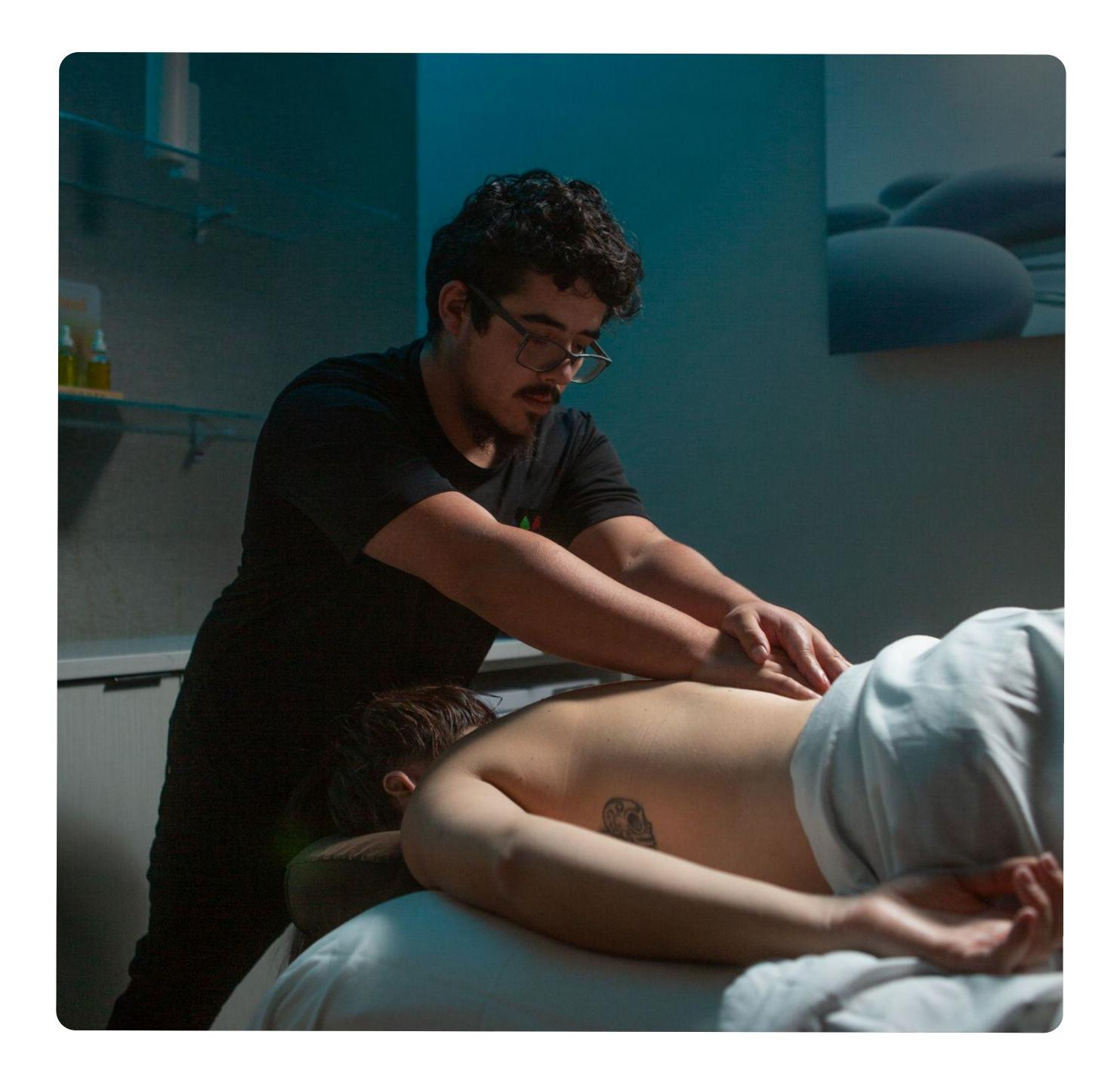
Include building a branded website, using social media, and implementing email campaigns

Is user-friendly for you and your clients

Helps improve routine tasks related to inventory management, performance metrics, and client management

Includes features such as employee scheduling and client booking

Incorporate content marketing, local promotions, and events to build brand awareness



4

Launching a spa can be an incredibly fulfilling experience, as it allows you to bring relaxation and rejuvenation to others. Equipping yourself with the necessary tools to take the stress out of opening and operating your spa is crucial. This checklist can guide you through all the essential aspects of starting a spa and increase your chances of owning a successful business.

Schedule a demo to learn how Mindbody's spa management software

can support your daily operations.

## mindbody